

Background & Motivation

- Text plays a crucial role in human information acquisition and retention. Some popular intelligent mobile applications, such as digitalizing paper bills and scan translation, require the deployment of deep learning-based systems on terminal devices with limited computing resources.
- Most of the current methods aimed at improving text recognition accuracy increase model complexity and parameter count, making them unsuitable for operation on resource-constrained devices.

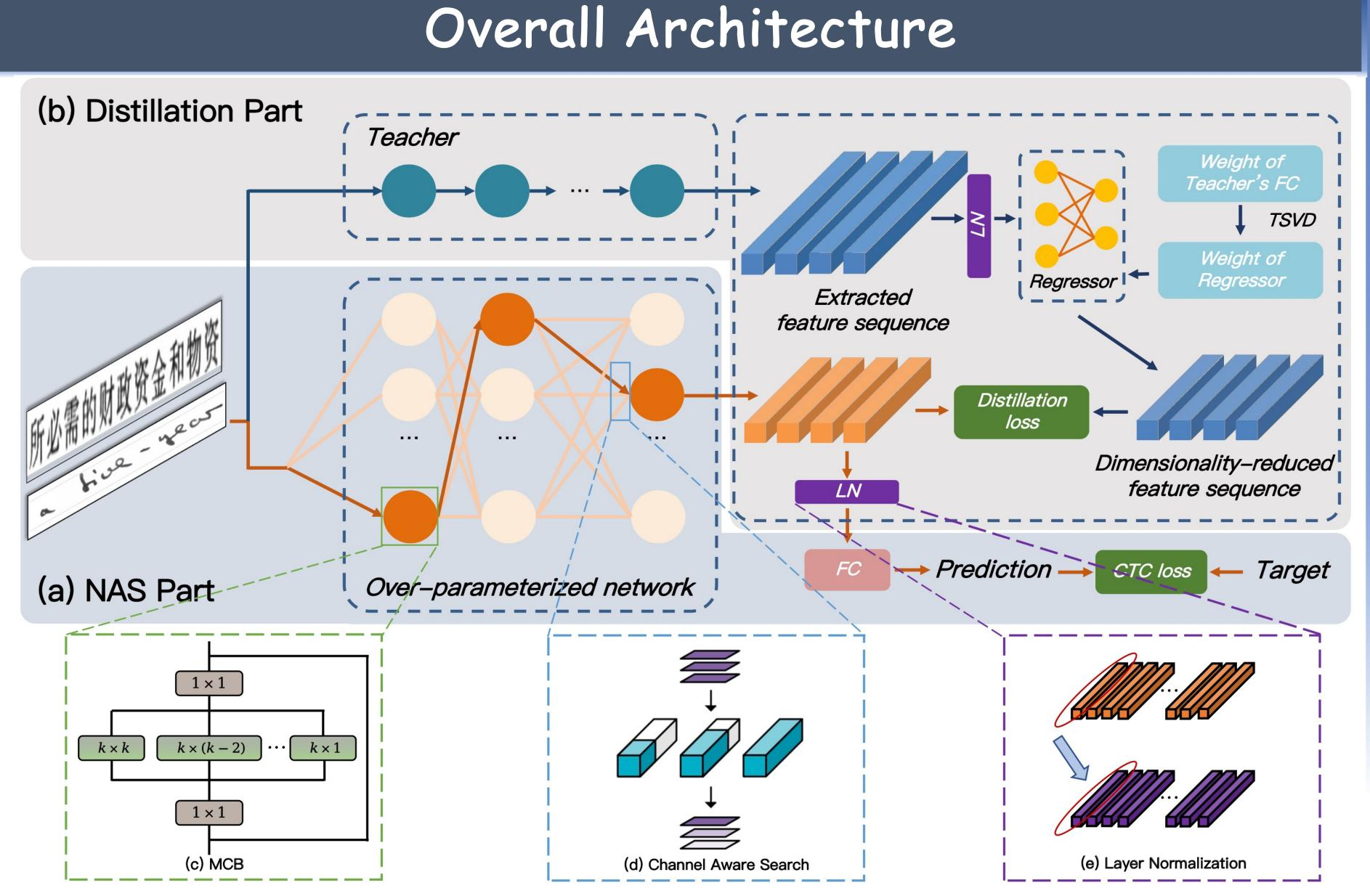


Figure 1. (a) An over-parameterized network with learnable blocks and channel configurations for neural architecture search. (b) The TSVD-based knowledge distillation is introduced to the NAS process to guide the student searching. (c) Mobile Char Block (MCB). (d) Channel-Aware Search. (e) Layer Normalization.

For the whole pipeline for text recognition, we firstly search for a lightweight student model from the over-parameterized network and subsequently train the search model with the proposed distillation method to get an enhanced performance. The search problem can be formulated as :

$$\min_{\alpha} L_{val}(\mathcal{N}(w^*, \alpha))$$

s.t. $w^* = \underset{w}{\operatorname{arg\,min}} L_{train}(\mathcal{N}(w^*, \alpha))$

Building A Mobile Text Recognizer via Truncated SVD-based Knowledge Distillation-Guided NÅS Weifeng Lin¹, Canyu Xie¹, Dezhi Peng¹, Jiapeng Wang¹, <u>Lianwen Jin¹</u>, Wei Ding², Cong Yao², Mengchao He²

¹South China University of Technology, ²Alibaba Group

 $W, \boldsymbol{\alpha})),$

□ Mobile Char Block 1×1 • $\mathbf{k} \times \mathbf{k}$ k × k conv depth conv PReLU

(a) inverted residual block

Furthermore, during the inference stage, a reparameterization technique is employed to merge the linear multi-branch structure into a single-branch structure, reducing inference computational cost and parameter count.

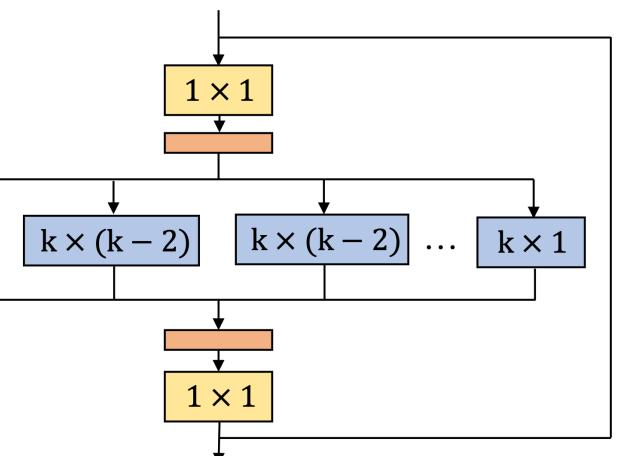
□ Channel-Aware Search

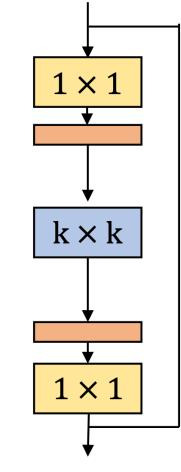
We adopt a channel-masking mechanism to enable the NAS algorithm to search with different channel configurations.

$$\mathcal{O}_{masked-i} = \beta_1 M_1(\mathcal{O}_i) + \beta_2 M_2(\mathcal{O}_i) + \dots + \beta_n M_n(\mathcal{O}_i)$$
$$= \sum_j^n \beta_j M_j(\mathcal{O}_i),$$

Experiments																							
Detect	Method	٨D	Store co(MD)	$\mathbf{FLOP}_{\mathbf{C}}(\mathbf{C})$	Speed por line(mg)	- Model		ICDAR2013				IAM			SCUT-H						JS-Printed		
Dataset	Ivietiou	AR	Storage(MB)	FLOPs(G)	Speed per line(ms)			AF		orage MB)	FLOPs (G)	AR	Storage (MB)	FLOF (G)	$\mathbf{P}_{\mathbf{S}}$ Al	X IIII	torage (MB)	FLOPs (G)	S AR	K	orage F MB)	GLOPs (G)	
IAM	Ingle et al. [16]	85.90%	42.4	-	_		eNetV2 [27]	- 1		0.5		89.52%	10.52	1.85			9.72	0.96	89.61		15.3	1.03	
	Chaudhary and Bali [6]	90.20%	112	-	_		eNetV2 [35] eNetV3 [14]	-		3.23 10.7		89.22% 90.00%	9.32 11.08	1.14 1.17			8.1 14.7	0.96 1.34	93.71 93.60			0.99 1.00	
	Kang et al. [20]	92.38%	400	-	_		ARTS [<mark>25</mark>] xtV2-F1 [<mark>41</mark>]	84.2 85.8		1.0 2.1		89.37% 89.77%	11.72 13.84	1.35 1.70	0000		10.9 11.6	1.04 0.97	86.61		18.2 15.7	1.21 1.00	
	DAN [42]	93.60%	-	-	_	Efficier	ntNet-B0 [39) 85.52	2%	2.5	1.00	89.52%	12.84	1.70	73.2	1%	19.2	1.02	88.36	6%	18.5	1.20	
	ResNet24LN (Teacher)	92.00%	71.3	62.62	189(x86) / 246(ARM) / 12.8(GPU)		AutoSTR [50] Ours			6.8 3.34		90.80% 92.60%	11.51 8.7	2.01	84.8 88.1		6.33 5.74	0.97 0.95	95.37 98.25		12.4 12.3	0.97 1.03	
	Ours (Search)	92.60%	8.7	1.92	18(x86) / 24(ARM) / 2.0(GPU)		Cuis	I			I		• . 1						I				
	Xie et al. [43](Full model)	91.55%	61	16.57	318 (x86)	-		c:1		c:21 Comparison wi							c:64			c:96			
ICDAR2013	Xie et al. [43](Compact model)	90.50%	2.8	4.46	146 (x86)				,							0.04	•				·····		
	Huang et al. [15]	91.82%	45.6	-	_ · · · · · · · · · · · · · · · · · · ·	ReLU																	
	Liu et al. [23]	93.62%	203	-	_	3×3_BN_PR((9)		(9)	(9)	(9)	$\overline{5}$	$\overline{3}$	$\overline{5}$	$\overline{5}$	5)	(+	2)	()	(9)	()	(9)	
	Peng et al. [31]	94.50%	119	-	164 (x86)		5, e:	o, e e	, e.	5 , e ;	5, e	5, e	(k:5, e	(k:5, e	e(k:5,e	, e:	3, e:	5 , e:	5, e:	<u>, е:</u>	с, с. С, е:	5 , e:	
	ResNet24LN (Teacher)	92.91%	80.10	63.42	141(x86) / 272(ARM) / 12.5(GPU)		, (k:	(k: (k:	(k:,	(k:	, (k:					(k:t	(k :)	(k:	(k :	(k::		(k:,	
	Ours (Search)	91.86%	8.34	1.26	14(x86) / 18(ARM) / 1.9(GPU)		ICB [CB	ICB	CB	CB	ICB	ICB		ICB	[CB	[CB	ICB	ICB			CB		
SCUT-HCCDoc	Zhang et al. [49]	87.46%	59	16.40	312 (x86)	Conv3	2,	Z Z	N		N N	Z Z	Z	Z	N N	Z	Z	N	Z ;	Z Z		Z	
	Peng et al. [31]	90.71%	116.5	_	152 (x86)																		
	Liu et al. $[23]$	89.06%	200.5	_	-		۲	jt				!			<u></u>			j <u></u>			i		
	ResNet24LN (Teacher)	89.09%	77.80	63.26	142(x86) / 273(ARM) / 11.2(GPU)		С		:20 c:27		c:27	c:40			0 c:60			0	c:91				
	Ours (Search)	88.10%	5.74	0.95	11(x86) / 15(ARM) / 1.9(GPU)	T																	
JS-Printed	ResNet24LN (Teacher)	99.24%	120.00	33.96	98(x86) / 186(ARM) / 9.4(GPU)	PRe	e:4)	e:6)	e:6)	e:4)	e:4)	e:2)	e:4) <mark>e:2)</mark>	e:2)	e:2) e:2)	e:6)	e:2) e:6)	e:2)	e:2)	e:6)	e:6) e:6)	e:6)	
	Ours (Search)	98.25%	12.3	1.03	15(x86) / 18(ARM) / 1.9(GPU)	BN _	♦ (k:5, (<mark>(k:5, (</mark>	k:5, (k:5, (k:5,	(k:5, (k:5, (k:5,	(k:5, (<mark>/k:5</mark> , ((k:5, c	k:5, (k:5, ((k:5,	(k:5, (k:5, (k:5,	k:5,	(k), (k:5,	k:5, (k:5, (k:5,	
Table 1: Comparison with existing Text-line recognition methods Image: State of the state																							

Methodology





MCB builds upon the Inverted Residual Block by replacing the single-branch Depth-wise convolution with a multi-branch Depth-wise convolution. The convolution kernels in multiple branches have decreasing widths from K to 1 while maintaining consistent height.

(b) training phase of MCB

(c) inference phase of MCB

Layer Normalization

More than half of the CTC-based models in the feature sequence belong to the blank cate- gory. Therefore, we propose to use the LN layer to normalize the feature sequence

$$\mu^{j} = \frac{1}{C} \sum_{i=1}^{C} a_{i}^{j}, \quad \sigma^{j} = \frac{1}{C} \sum_{i=1}^{C} (a_{i}^{j} - \mu)^{j}$$

Evennimonta



 $(\mu^{j})^{2}$

- □ TSVD-based Knowledge Distillation
- Knowledge distillation can effectively reduce the gap between complex models and lightweight models. The loss in traditional feature-based knowledge distillation methods

$$L_{KD} = \frac{1}{2} ||reg(\mathcal{F}_{CNN}^T, W_{reg}) - \mathcal{F}_{CNN}^S||^2,$$

• We proposes a TSVD method, with the core idea being to perform an SVD decomposition on the teacher's fully connected (FC) layer weights and truncate them to obtain the weights Wreg for the regressor reg

 $W_{cls}^{T} = U_{m \times m} \Sigma_{m \times c^{T}} V_{c^{T} \times c^{T}}^{*} \approx U_{m \times c^{S}} \Sigma_{c^{S} \times c^{S}} V_{c^{S} \times c^{T}}^{*},$

Based on this, we can obtain the form of the loss for TSVD as follows:

$L_{TSVD-KD} =$	$\frac{1}{2} \mathcal{F}_{CNN}^T V_{c^S \times c^T}^* $	$-\mathcal{F}_{CNN}^{S} ^{2},$
	0 -	